

Article | 8 September 2023

US household wealth leapt \$5.5tn in the second quarter

Strong equity markets and a recovery in house prices boosted net wealth in 2Q23, leaving it \$37.6tn above pre-pandemic levels. This should be a solid base to withstand economic headwinds, but the data tells us nothing about who holds the wealth. The concern is that lower income households are experiencing financial stress and a consumer slowdown is coming



US wealth increased in the second quarter, but there could be darker skies ahead later in the year

\$154.3tn Household net worth in 2Q 2023

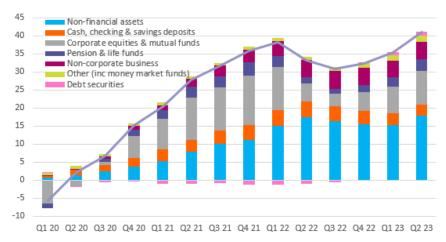
Wealth gains led by stocks and housing

The net wealth held by US households increased by \$5.5tn in the second quarter, according to data released by the Federal Reserve. The total value of assets held by the household sector rose to \$174.4tn while liabilities rose just \$170bn to \$20.1tn, leaving net household worth at \$154.3tn.

Rising equity market prices were a key factor with corporate equity and mutual fund holdings rising \$2.15tn in the quarter. Meanwhile a partial recovery in home prices, caused by a dearth of supply of homes for sale offsetting the drop in demand in response to surging mortgage rates, meant non-financial asset holdings increased \$2.6tn. The value of debt securities, pension and life funds and non-corporate business all increased as well with holdings of cash, checking and time savings deposits the only component to post a decline – of \$200bn.

This means that the value of financial assets held by the household sector, after initially being dragged down by a sharp drop in equities in the first quarter of 2020, stands \$41.1tn above prepandemic levels while the amount of liabilities – primarily mortgages but with consumer credit accounting for more than a quarter – is up \$3.5tn on fourth quarter 2019 levels.

Cumulative Increase in value of assets held by US households since December 2019 (\$tn)

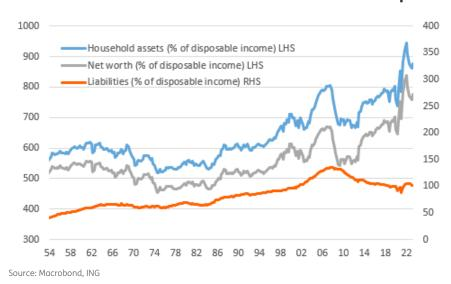


Source: Macrobond, ING

High wealth levels should be a buffer against economic headwinds

In aggregate household assets are now equivalent to 876% of annual disposable income while liabilities are 'just' 101% of disposable incomes. While this is down on the peak seen in the first quarter of 2022 and there are questions over wealth concentration, this is a much better position than any previous recessionary environment and means that the consumer sector, on the face of it, should be better able to withstand intensifying economic headwinds and support the narrative that the US economy will experience a soft landing without a painful recession.

Household assets and liabilities as % of disposable income

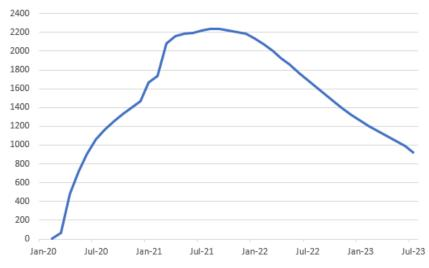


But stresses are emerging and will intensify

However, because we don't have the granularity on who holds what, we have to be cautious in interpreting what is happening. There is clearly a strong chance that the bulk of this wealth is held by people who are already wealthy. Lower-income households are less likely to own their own homes, invest in the stock market or have a pension plan.

Using the personal income and spending report we estimate that around \$1.3tn of the \$2.2tn of pandemic-era accumulated savings (caused by reduced spending and higher incomes via stimulus payments and uprated unemployment benefits) has been exhausted and at the current run rate all will be gone before the end of the second quarter of 2024. Note this week's Federal Reserve Beige Book warned of similar concerns with some Fed Districts highlighting "reports suggesting consumers may have exhausted their savings and are relying more on borrowing to support spending".

Pandemic era excess savings are being run down (\$tn)



Source: Macrobond, ING

At the same time, banks are increasingly reluctant to lend to the consumer with the stock of outstanding bank lending flat lining since the banking stresses in March, having increased nearly \$1.5tn from late 2021. We suspect that financial stresses have seen middle- and lower-income households accumulate the bulk of the additional consumer debt and have run down a greater proportion of their savings vis-à-vis higher income households so a financial squeeze for the majority is likely to materialise well before the second quarter of 2024.

Consumer loan delinquencies are already on the rise, particularly for credit card and vehicle loans, with household finances set to become more stressed with the restart of student loan repayments. As a result, we fear that after a strong leisure and tourism-led summer spending splurge, darker skies are likely to emerge as we head towards winter.

Author

James Knightley
Chief International Economist
james.knightley@ing.com

Disclaimer

This publication has been prepared by the Economic and Financial Analysis Division of ING Bank N.V. ("ING") solely for information purposes without regard to any particular user's investment objectives, financial situation, or means. *ING forms part of ING Group (being for this purpose ING Group N.V. and its subsidiary and affiliated companies).* The information in the publication is not an investment recommendation and it is not investment, legal or tax advice or an offer or solicitation to purchase or sell any financial instrument. Reasonable care has been taken to ensure that this publication is not untrue or misleading when published, but ING does not represent that it is accurate or complete. ING does not accept any liability for any direct, indirect or consequential loss arising from any use of this publication. Unless otherwise stated, any views, forecasts, or estimates are solely those of the author(s), as of the date of the publication and are subject to change without notice.

The distribution of this publication may be restricted by law or regulation in different jurisdictions and persons into whose possession this publication comes should inform themselves about, and observe, such restrictions.

Copyright and database rights protection exists in this report and it may not be reproduced, distributed or published by any person for any purpose without the prior express consent of ING. All rights are reserved. ING Bank N.V. is authorised by the Dutch Central Bank and supervised by the European Central Bank (ECB), the Dutch Central Bank (DNB) and the Dutch Authority for the Financial Markets (AFM). ING Bank N.V. is incorporated in the Netherlands (Trade Register no. 33031431 Amsterdam). In the United Kingdom this information is approved and/or communicated by ING Bank N.V., London Branch. ING Bank N.V., London Branch is authorised by the Prudential Regulation Authority and is subject to regulation by the Financial Conduct Authority and limited regulation by the Prudential Regulation Authority. ING Bank N.V., London branch is registered in England (Registration number BR000341) at 8-10 Moorgate, London EC2 6DA. For US Investors: Any person wishing to discuss this report or effect transactions in any security discussed herein should contact ING Financial Markets LLC, which is a member of the NYSE, FINRA and SIPC and part of ING, and which has accepted responsibility for the distribution of this report in the United States under applicable requirements.

Additional information is available on request. For more information about ING Group, please visit http://www.ing.com.